

CONTENTS

Why bricks?	4
How to choose a brick	6
How can we help?	8
	•
PREMIUM COLLECTION	•
	•
Dry Pressed	10
Dry Pressed Splits & Shapes	11
Dry Pressed Linear	12
Sandstocks	14
Sandstocks Splits	17
Altitude	18
Metallic	20
Opaline™	22
Smooth	24
Velour	26
Composite	28
Alfresco	29
Spinifex	29
	• •
CLASSIC COLLECTION	•
	•
Highlands	30
Impressions®	30
Lifestyle	32
Naturals®	33
Palazzo	34
Hinterlands®	35
Desert	35
Summervilla	36
Foundations	36
Elements	38
Townhouse	40
DENOVATORS COLLECTION	• • •
RENOVATORS COLLECTION	•
Revive	41
Revive	. 11
PREMIUM FEATURE	•
	•
Vibrant	44
Academy	45
Urban Metal	46
Seascape	47
Cultured Stone®	48
	•
Product Matrix	50
Brick Tips & Facts	54
Contacts	55





PGH Bricks & Pavers[™] is one of Australia's largest clay brick manufacturers. It offers broadest range of bricks and pavers for residential, architectural and commercial applications on Australia's East coast.

PGH Bricks & Pavers[™] is committed to service excellence and has manufacturing capabilities in South Australia, Victoria, New South Wales and Queensland.

PGH Bricks & Pavers[™] has a long history and deep expertise in brickmaking excellence. The name first came into existence in 1958 when the building companies established by Maxwell Porter and David Galbraith (incorporated in 1899 and 1949 respectively) merged with Hanson Consolidated industries.

PGH Bricks & Pavers™ was then part acquired by CSR in 1989, marking CSR's first foray into the brick industry. In May 2015, CSR and Boral formed a joint venture, Boral CSR Bricks Pty Ltd, which combined their brick operations along the east coast of Australia. This partnership

brought together the best of Boral and CSR's brick offering under the one brand of PGH Bricks & Pavers™. In November 2016, CSR acquired Boral's interest in the joint venture. PGH Bricks & Pavers™ is now wholly owned by CSR.

CSR is one of Australia's oldest companies and today has revenues over \$2.0 billion and is part of the ASX100 with over 3,000 employees across Australia and New Zealand.

See www.csr.com.au for more information.

WHY BRICKS?



Solid Investment

Building with bricks equals fewer upfront costs and virtually no ongoing maintenance costs, as well as energy bill savings. When it's time to sell, brick rates well because it's trusted over newer cladding materials that haven't stood the test of time.



Energy Efficient

Brick insulates in a way most materials do not. By following good design principles and combining bricks with insulation, your home will keep warm in winter and cool in summer, so you'll love coming home.



Creative Colour & Choice

With our diverse range of sizes, shapes and textures, and over 180 colours, we have a brick to meet your needs. With smart design, blending of brick types and diverse bricklaying techniques, the options with bricks are truly endless.



Strong & Safe

Bricks are permanent. They're weather and age proof. Bricks don't get tired like other man made materials. They won't twist or warp, rot or decay, erode or dent. They are resistant to the extremes of the Australian climate and being non-combustible, they don't assist the spread of fire.



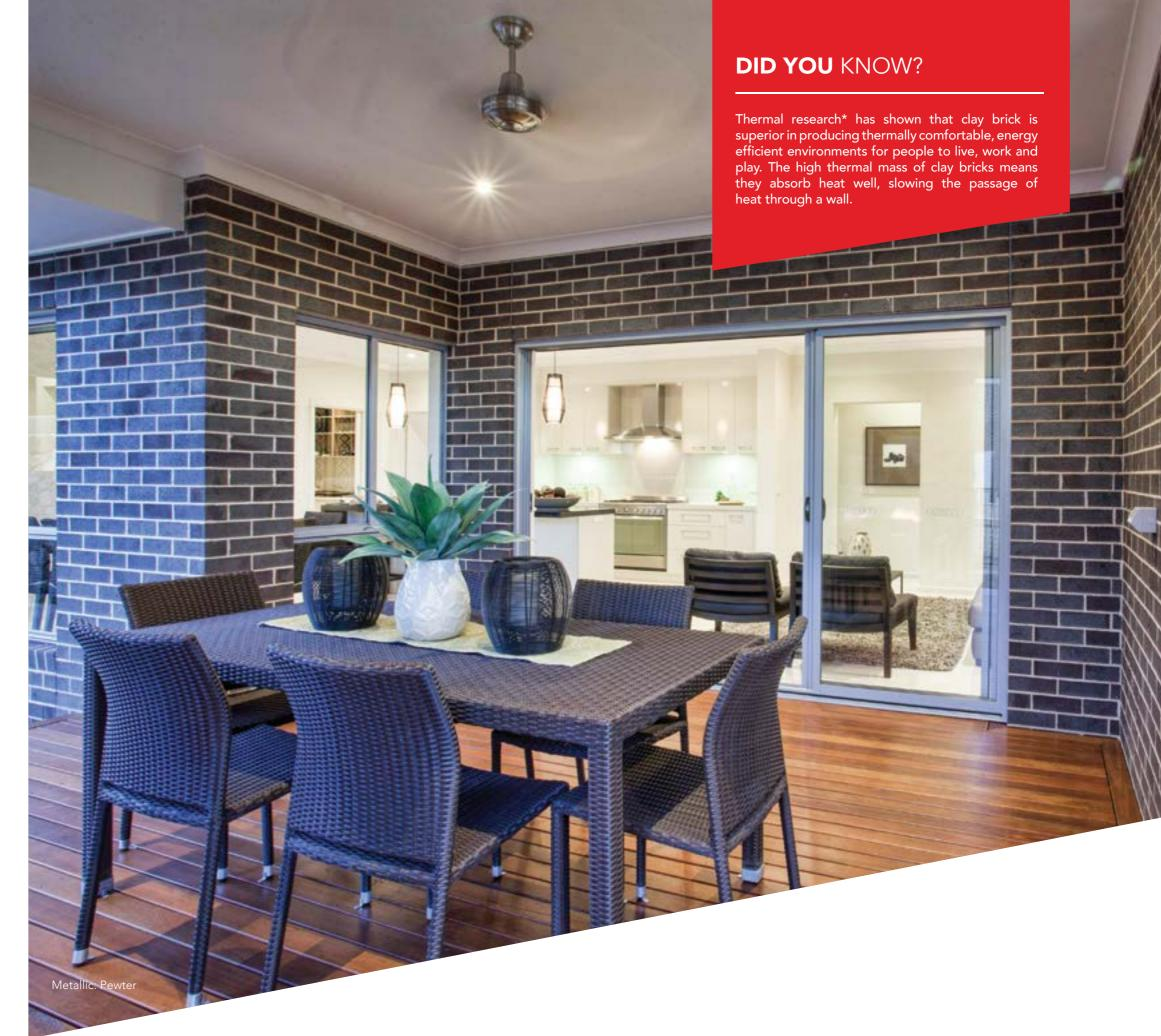
Low Maintenance

Bricks require virtually no upkeep or repairs, avoiding ongoing costs. Unlike other products, the colour is baked into the product so it lasts for a lifetime. Remember, render will need to be repainted over time, an important fact to consider when looking at the 'whole-of-life' cost of your home.



Sound Reduction

The density of brick makes for a quiet home, with dramatically reduced external sound, such as aircraft, road traffic and noisy neighbours. Brick can also reduce noise transfer within the home when used on internal walls.



*http://www.thinkbrick.com.au/system/uploads/files/121/original.pdf?1407728444

PGH™ Bricks 4 NSW

HOW TO CHOOSE A BRICK

Bricks are strong, durable and a popular choice for new home builders and renovators. However, with a broad range of great options available, choosing bricks may seem overwhelming!

Here are some tips to guide you through the process.


1. RESEARCH THE STYLE OF THE HOUSE

A brick's colour, shape, size and texture will influence the overall look and feel of your house, so make sure you choose a brick that suits the design of your home. It's worth getting ideas from the internet, display homes, websites, magazines and PGH Display Centre Colour Consultants. There are many options and combinations to choose from to achieve your design vision.

2. CONSIDER YOUR LOCATION

Bricks are graded to suit different environmental conditions. The location of your home will determine which grade you need. If you live near the coast or have high-saline soil, you should use an exposure (EXP)* grade brick, they have heightened resistance to salt attack.

General purpose (GP) grade bricks are suited to all other building types and locations.



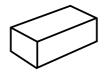
3. ACHIEVE THE DESIRED LOOK THROUGH COLOUR, TEXTURE & SIZE

Add character with texture

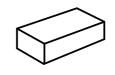
Brick texture can add character, charm and individuality to a home. Brick textures can vary from a smooth finish, which has a consistent surface appearance and straight edges, to torn textures with a dragged or ripped appearance across the face for a weathered look. You can even get glazed bricks that have a shiny ceramic tile look for feature walls or beautiful sandstock bricks that give your home an authentic raw beauty that no other material can achieve.

Create visual interest with size

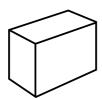
Bricks are available in a range of dimensions. Decisions about size may depend on a range of factors, from the proportions of the house to the purpose of the bricks. Bricks are often used for decorative applications, such as features walls, window sills and fire places. Different sizes and shapes can be combined to create visual interest and depth.



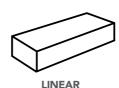
STANDARD BRICK 230MM LONG X 110MM WIDE X 76MM HIGH



230MM LONG X 110MM WIDE X 50MM HIGH



DOUBLE HEIGHT 230MM LONG X 110MM WIDE X 162MM HIGH



290MM LONG X 90MM WIDE X 50MM HIGH





Don't forget the details

When it comes to mortar (what binds bricks together) you need to consider the colour and finish, as both will have a striking impact on the look of your bricks.

An off-white mortar between darker coloured bricks will add contrast and highlight the shape of each brick. Whereas matching mortar to the brick will soften the brickwork. Be mindful, mortar colours can vary depending on the sand source.

Common Mortar Colours:

• Natural or grey • White or off white • Cream or buff

With the mortar joint finish, you can choose round, ironed, flush or struck, depending on whether you want to hero or soften the brick work. For instance, a Raked Joint will create shadowing for contrast and interest. A Flush Joint will minimise shadow and create a flat look.



Joint

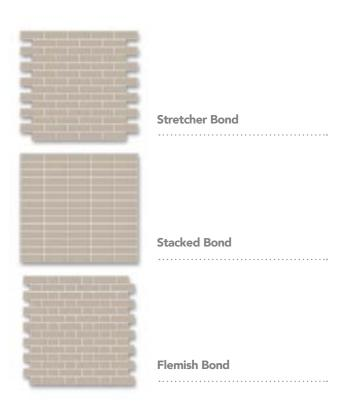
Flush Joint



Struck

Laying it all together: Bond Pattern

A bond is the pattern in which bricks are laid. The most common bond is Stretcher Bond which consists of courses of full bricks where every course is offset half a brick from the course below. Stacked and Flemish are also popular and achieve an alternative look.



HOW CAN WE HELP?

We know that building and renovating can be a confusing and stressful experience. We want to ensure your experience is an enjoyable one, so we've provided a range of tools to help you along the journey.



THE PGH™ WEBSITE - YOUR ONE STOP SHOP FOR INFORMATION AND INSPIRATION

The PGHTM website aims to educate, inspire and inform. Learn why bricks are a brilliant building material, get information on brick trends, be inspired by our photo gallery and see our extensive collection.

Visit our website pghbricks.com.au

VISUALISE YOUR DREAM SCHEME WITH **COLOURTOUCH**

Log onto colourtouch.com.au today to

discover a world of possibility.

ColourTouch enables you to mix and match PGH™ bricks and pavers with roof tiles and trims to create a conceptual exterior of your dream home. It's a great place to start when visualising what colours and textures work well together. Use our predefined colour schemes or create





TECHNICAL KNOW HOW

Need some more technical help?

Simply call 13 15 79 and we can direct you to any number of experts within PGHTM.

Our team have literally hundreds of years of collective brick experience, so no matter the question, we will have someone to assist.

SEEING IS BELIEVING AT PGH™ SELECTION CENTRES

When you visit our Selection Centres, one of our Colour Consultants will be able to assist you through your brick selection process. Given your facade is made up of 60%, bricks, 30% roof and 10% gutter, we want to ensure you achieve the look you're after. We even have specially designed selection tools to make the selection of your whole exterior scheme easier.

There is nothing like seeing colours and textures in real life. We have an array of bricks and pavers on display in our centres. When you've decided on your preferred brick, samples are available to show your family and friends.

DRY PRESSED

Dry Pressed bricks are for those that appreciate the craftsmanship of traditional bricks. It's the unique way our Dry Pressed bricks are made that makes these premium bricks so special.

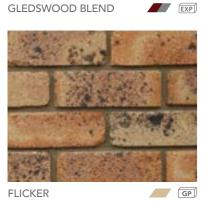
Dry clay is pressed into individual moulds under high compression to create solid bricks with sharp, clean edges. Firing in boutique batch kilns enables us to make a wide variety of crisp colours from deep dark blues to light creams. These bricks can be used to create modern showpieces in residential or commercial properties, or to match existing brickwork.



























MEGALONG VALLEY GREY SILVER SHADOW


BALMERINO BLEND LIVINGSTON GOLD

BLACK BEAUTY

EXP

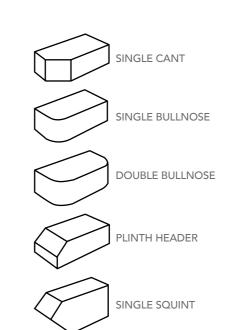
EXP

EXP



look, as well as numerous shapes which are popular for multiple projects like archways, fireplaces, window frames and bond patterns.

For Splits and Shapes - minimum order quantities and lead times apply. To view visit our website pghbricks.com.au







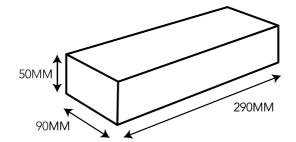
Dry Pressed bricks consist of one stretcher face and one header fit for purpose.

PGH™ Bricks 10 NSW


DRY PRESSED LINEAR

Introducing the new PGH $^{\text{TM}}$ Dry Pressed Linear brick range! This modular brick is a longer slimmer brick in a 290 x 90 x 50mm size. These bricks come in the full range of dry pressed colours and provide a unique look to a building.

Dry Pressed Linear bricks are made to order, contact PGH^{TM} for more details.

















BALMERINO BLEND



SANDSTOCKS







VAN GOGH

JACKSON



EXP



CADMAN

NORTHBRIDGE



EXP












the traditional method of brick making. Only a handful of companies still make these 'Convict Bricks'. Incredibly wet clay is dropped into large sawdust lined moulds to produce solid bricks with very individual rough and

Our Sandstock bricks honour an important part of our history,

irregular textures and shapes, giving them their hand-made character and beautiful appearance. Fired in intermittent batch kilns, we can alternate the temperature to produce a variety of colours and tones, reminiscent of the very old down draught wood or coal fired kilns.

PGH™ Sandstock bricks are timeless in their look and feel and deliver a statement of tradition and authenticity. They are suitable across a variety of building designs, ranging from contemporary prestige homes to projects requiring an authentic colonial period look.



Flashing (dark markings) is a common feature with this collection. The dimensional category for Sandstocks is DW0, which has no size tolerance. This means a Sandstock can vary in size, which is different from a standard category brick size tolerance that falls under DW1 or DW2. For more details visit pghbricks.com.au



SANDSTOCKS CONT.

PREMIUM COLLECTION



BLACKETT







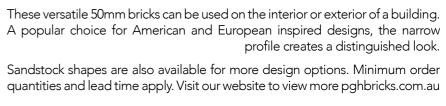


Flashing (dark markings) is a common feature with this collection. The dimensional category for Sandstocks is DWO, which has no size tolerance. This means a Sandstock can vary in size, which is different from a standard category brick size tolerance that falls under DW1 or DW2. For more details visit pghbricks.com.au









Sandstock shapes are also available for more design options. Minimum order quantities and lead time apply. Visit our website to view more pghbricks.com.au





PGH™ Bricks 16 NSW

PGH™ Bricks 17 NSW





ALTITUDE

A semi glazed premium range with strong base colours and sharp edges in a stunning range of colours.







For the best look we recommend ironed mortar joints for this collection.



METALLIC

With a reflective metallic sheen, the 'Metallic' range offers an ultra-premium finish. They are ideal for almost any project. Popular in the multi residential market and commercial market as well; from the grey Pewter to the mottled Blue Steel Flash these bricks make a modern, stylish statement.





BLUE STEEL FLASH





PEWTER



PREMIUM COLLECTION

$\mathsf{OPALINE}^{\scriptscriptstyle\mathsf{TM}}$

With clean lines and a beautiful smooth satin finish, this brick can be used as a stand alone statement or a matched finish to the Metallic and Dry Pressed ranges.












This range has flashing (dark markings/colour movement) as part of its feature.





SMOKE


EXP

VOLCANIC

EXP

TERRACOTTA

















BLACK & TAN* (QLD)^

PGH™ Bricks 24 NSW PGH™ Bricks 25 NSW

EXP

^{*}Some Smooth products have flashings (dark markings) as part of their feature. The volume and intensity varies from run to run. ^QLD manufactured bricks.

VELOUR


This range has a suite of products to choose from, with a mixture of whites, smokey greys, light browns, dark browns and creams delivering a modern look. They can be colour matched with bricks from the Smooth range to achieve tone and textural variation.























COMPOSITE

ALFRESCO

Composite bricks are surface coloured bricks, available in shades of blue and grey, with square edges and a textured surface finish.






For the best look we recommend ironed mortar joints for this collection.



VINO








One of our most popular ranges. These are contemporary surface coloured bricks with a textured surface finish.

















The Spinifex range offers something different, with a lightly rolled pattern over the face and headers of the brick.



For the best look we recommend ironed mortar joints for this collection.

HIGHLANDS

One of the most popular ranges in Australia with a truly unique appearance. Blackheath has a deep, rich texture and colour with veins of blue and dark brown running through the face of the brick. Leura offers the complementary red mix alternative.





IMPRESSIONS®

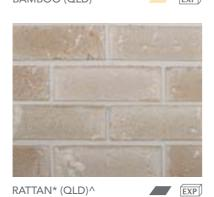
The Impressions range offers a suite of textured surface coloured products from square to tumbled edge bricks from brown to whites. These bricks are great for both coastal homes and country homesteads.

















Designed to be uniquely textured, these surface coloured bricks offer a simple style and finish.





^QLD manufactured bricks.

These surface coloured bricks are popular along the east coast.

Naturals offer a colour range from whites to tans.





^QLD manufactured bricks.

PALAZZO

HINTERLANDS®

A range of surface coloured bricks available in cream, browns and greys.









The Hinterlands are a traditional range of textured square edged bricks. With an earthy red and a cream, these bricks are a great way to connect to the design of yesteryear with modern day homes.





^QLD manufactured bricks.

DESERT

The Desert range has five unique colours and a lightly textured face, the range carries a black fleck within the colour pallet with colour variation from brick to brick.













SUMMERVILLA

The Summervilla range carries a rolled texture on the face and headers of the brick. Available in four core colours and two blends.













FOUNDATIONS

With a stylish stable of four core colours in a fine textured finish, the Foundations range is simple yet understated.











PGH™ Bricks 36 NSW




These bricks have small stones rolled across the surface creating a speckled face finish. There are four core colours and two blends available.















TOWNHOUSE

One of the more traditional ranges with glass flecks in nine colour and blend combinations.























RED TEXTURE

RENOVATORS COLLECTION

REVIVE

Classic authenticity allows every challenging extension or renovation to be executed.

PGH™ Bricks 40 NSW

PGH™ Bricks 41 NSW



VIBRANT

ACADEMY

This range offers a bold colour palette of glazed bricks with striking reds, yellows, greens and much more. These bricks have an excess of personality, and can be used both indoors and outdoors. When used indoors these bricks can be laid on a thin mortar bed to achieve the look of tiles with the benefits of brick.

They make an impressive statement and are perfect for high-end architectural projects and feature walls, or even kitchen splash backs.


Also available in linear, 50mm splits and shapes.


The Academy range offers a strong dark palette of glazed bricks with dark blues and true blacks. These bricks have the unique timeless feel of tiles, and can be used both indoors and outdoors.

Also available in linear, 50mm splits and shapes.










Splits are made to order. We recommend


hand cleaning for this range.
























URBAN METAL

These bricks are truly unique in Australia. They offer a cutting edge metallic tone and reflection.

Also available in linear, 50mm splits and shapes.














Glazed bricks are glazed on one stretcher face only. Single and double headers are available separately and need to be specified per project. Glazed shapes are available for more design possibilities. To view, visit our website pghbricks.com.au. Minimum order quantities and lead times may apply. It is recommended that round-ironed mortar joints be used when laying glazed bricks to protect the brick edges. Splits are made to order. We recommend hand cleaning for this range.


SEASCAPE

With soft and cool tones of blue, grey, white and brown, this range offers a unique colour palette.

Also available in linear, 50mm splits and shapes.



EXP SEA SALT



PUMICE EXP





DUSK

EXP

PGH™ Bricks 46 NSW



Cultured Stone® by Boral®

Cultured Stone cladding comes in a wide variety of shapes, colours, sizes and textures to satisfy the most exacting tastes. Each texture is cast in the mould of a natural stone, and meticulously hand coloured to give it a visual authenticity that can't be matched. Whether a project is interior or exterior, commercial or residential, there's a Cultured Stone cladding solution perfect for the job.



COUNTRY LEDGESTONE

The extensive palette of installer-friendly Country Ledgestone stone cladding differentiates one ledgestone from anothe It also provides a more subtle blend of colour. For a bolder, more random look, pair with Dressed Fieldstone stone cladding in matching or complementary colours. Shown: Wolf Creek Country Ledgestone



DRESSED FIELDSTONE

The rugged look of Dressed Fieldstone stone cladding complements any natural environment. Its rich texture and range of colour enhance a multitude of architectural

Shown: Aspen Dressed Fieldstone



PROFIT™ ALPINE LEDGESTONE

Pro-Fit™ Alpine Ledgestone stone cladding provides a rustic outdoor look that's easy to install. This precise, rugged ledgestone texture provides colour and shadow creation for a variety of design opportunities. Shown: Black Mountain Pro-Fit™ Alpine Ledgestone



SOUTHERN LEDGESTONE

Southern Ledgestone stone cladding offers a rugged and informal appeal with its rough texture and deliberate irregularity. Tight-fitted or mortared, Southern Ledgestone can be used to achieve a number of unique looks.

Shown: Aspen Southern Ledgestone



PROFIT™ LEDGESTONE

Pro-Fit™ Ledgestone stone cladding is a practical way to achieve a custom look. Small-scale, low-relief stone claddings are meticulously bundled together to form modular components of equal heights. The component pieces feature a patented interlocking mortar groove for a secure adhesion without grouted joints. Shown: Shale Pro-Fit™ Ledgestone



COBBLEFIELD™

The distinctive look of Cobblefield™ stone cladding is at home in residential

Shown: Texas Cream Cobblefield



CORAL STONE

The delicate fossil patterns and unique surface characteristics of Coral Stone cladding complement contemporary architecture and design beautifully. It can be installed as a random ashlar or in a repeating pattern

Shown: Fossil Reef Coral Stone

Many other products and colours are available. To request a copy of the Cultured Stone brochure or a copy of the Technical Information Guide for installation guidelines, please call 13 15 79 or download one at pghbricks.com.au

50 year limited warranty. Please refer to the full warranty available at the time of supply.

PRODUCT MATRIX

PREMIUM COLLECTION

RANGE	PRODUCT NAME	COLOUR	BASIX RATING	EXPOSURE GRADE	PAGE
DRY PRESSED	Wolverton Cream		0	EXP	10
	Tinto Cream		0	GP	10
	Hawkesbury Bronze		0	EXP	10
	McGarvie Red		0	EXP	10
	Macarthur Mix		0	EXP	10
	Belgenny Brown			EXP	10
	Gledswood Blend		0	EXP	10
	Mowbray Blue			EXP	10
	Megalong Valley Grey		0	EXP	10
	Flicker		0	GP	10
	Red Rum		0	GP	10
	Silver Shadow		•	GP	10
	Balmerino Blend		•	EXP	11
	Livingston Gold		•	EXP	11
	Black Beauty		0	EXP	11
DRY PRESSED SPLITS &	Gledswood Blend		•	EXP	11
SHAPES	Mowbray Blue		•	EXP	11
DRY PRESSED	Wolverton Cream		•	EXP	13
LINEAR	Hawkesbury Bronze		0	EXP	13
	Livingston Gold		•	EXP	13
	McGarvie Red		0	EXP	13
	Macarthur Mix		0	EXP	13
	Belgenny Brown		•	EXP	13
	Gledswood Blend		•	EXP	13
	Mowbray Blue		•	EXP	13
	Megalong Valley Grey		•	EXP	13
	Balmerino Blend		•	EXP	13
SANDSTOCKS	Van Gogh		0	EXP	15
	Balmoral		0	EXP	15
	Balmain		0	EXP	15
	Cadman		•	EXP	15
	Jackson		•	EXP	15
	Cremorne		0	EXP	15
	Northbridge		0	EXP	15
	Castlemaine		0	EXP	15
	Mitchell Blend This blend comprises 50% Cadman / 50% Endeavour		0	EXP	15
	Homestead Blend This blend comprises 33% Cadman / 33% Blackett / 33% Endeavour		0	EXP	15
	Chisholm		0	EXP	15
	Endeavour		0	EXP	15
	Blackett		0	EXP	16
	Lawson Blend		0	EXP	16
	Greenway		•	EXP	16
	Wiseman		0	EXP	16
	Blackburn			EXP	16
SANDSTOCKS SPLITS	Van Gogh		0	EXP	17
	Chisholm		0	EXP	17
	Cremorne		0	EXP	17
	Northbridge		0	EXP	17
	Greenway			EXP	17

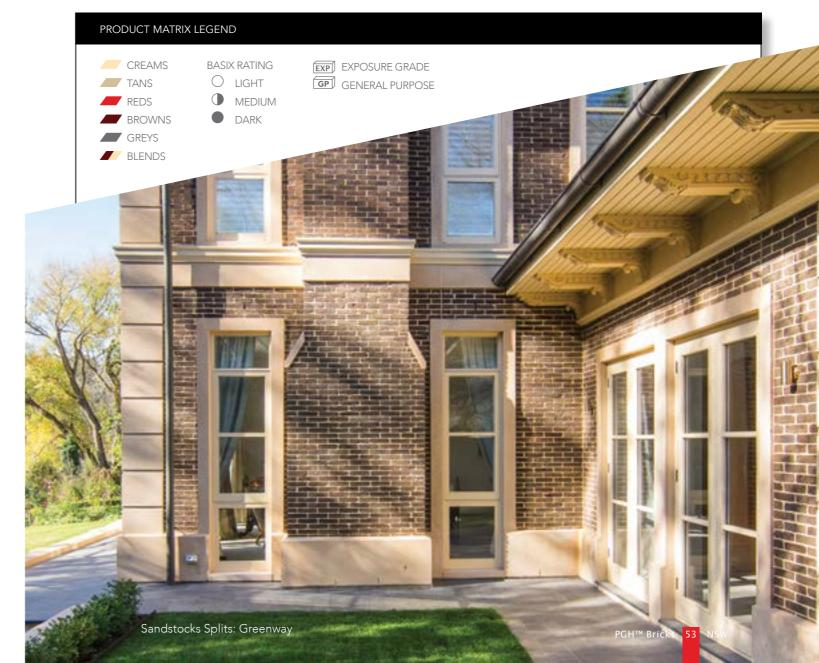
RANGE	PRODUCT NAME	COLOUR	BASIX RATING	EXPOSURE GRADE	PAGE
ALTITUDE	Olympus		•	EXP	19
	Everest		•	EXP	19
	Apollo		•	EXP	19
METALLIC	Nickel Flash		•	EXP	21
	Blue Steel Flash			EXP	21
	Pewter		•	EXP	21
OPALINE TM	Touramaline		•	EXP	22
MOOTH	Garnet		0	EXP	22
	Tiger Eye		•	EXP	22
	Concord		0	EXP	22
SMOOTH	Harvest Cream		0	EXP	24
	Cashmere		•	EXP	24
	Cream		•	GP	24
	Pearl Grey	_	0	GP	24
	June		•	GP	24
	Mineral		0	GP	24
	Smoke		•	EXP	24
	Volcanic	_	0	EXP	24
	Terracotta		•	EXP	24
	Red		0	EXP	25
	Brown		0	EXP	25
	Choc Tan			EXP	25
	Rustic Harvest Cream			EXP	25
	Copper Glow			EXP	25
	Black & Tan			EXP	25
VELOUR	Crevole		<u> </u>	EXP	26
	Cream		7 0 7 0 7 0 7 0 7 0	GP	26
	Pearl Grey			GP	26
	Mineral	7		GP	26
	Mild Steel			EXP	26
	Volcanic		0	EXP	26
	Terracotta		0	EXP	27
	Red		0	EXP	27
	Brown		0	EXP	27
	Choc Tan		0	EXP	27
COMPOSITE	Pebble		0	EXP	28
COMICONE	Charcoal		0	EXP	÷
	Urban Blue		0	EXP	28
			0	EXP	28
ALEDECCO.	Aluminium			 	28
COMPOSITE	Vino		·	EXP	29
	Truffle		•	EXP	29
	Cocoa		•	EXP	29
	Chocolatto		•	EXP	29
	Espresso		•	EXP	29
SPINIFIEX	Ghania		0	EXP	29
	Poa		0	EXP	29
	Cassica		•	EXP	29
	Themeda Blend			EXP	29

PGH™ Bricks 50 NSW PGH™ Bricks 51 NSW

RANGE	PRODUCT NAME	COLOUR	BASIX	EXPOSURE	PAGE
			RATING	GRADE	
HIGHLANDS	Blackheath		0	EXP	30
	Leura D:		0	EXP	30
IMPRESSIONS®	Rice		•	EXP	30 30
	Bamboo Wicker		0	EXP	30
	Rattan		0	EXP	30
HIGHLANDS IMPRESSIONS® LIFESTYLE NATURALS® PALAZZO HINTERLANDS® DESERT	Perisher		0	EXP	32
LILESTILE	Hotham		0	EXP	32
NIATUDALC®	Frost		0	EXP	33
NATURALS	Moon Dust		0	EXP	33
DAI A770	Crema		0	EXP	34
FALAZZO	Camello		•	EXP	34
	Sorbetto		0	EXP	34
HINTERI ANIDS®	Thredbo		0	EXP	35
TIINTERLANDS	Uluru			EXP	35
DESERT	Sahara		0	GP	35
BESERVI	Simpson		Û	GP	35
	Kalahari		0	EXP	35
	Redgum		0	EXP	35
	Sinai	7	0	EXP	35
	Gibson		•	EXP	35
SUMMERVILLA	Wheat		•	GP	36
	Coral		0	GP	36
	Dark Rum		•	EXP	36
	Manor Blend This blend comprises 80% Coral / 20% Smokey Grey		0	GP	36
	Bungalow Blend This blend comprises 20% Coral / 80% Smokey Grey		0	GP	36
	Smokey Grey		•	EXP	36
FOUNDATIONS	Silica		•	GP	36
	Stone		0	EXP	36
	Pilbara		0	EXP	36
	Gravel		•	EXP	36
ELEMENTS	Jarosite		0	GP	39
	Chalcedony Blend This blend comprises 50% Rubelite / 25% Jarosite / 25% Graphite	///	0	GP	39
	Galena Blend This blend comprises 66% Jarosite / 33% Graphite		0	GP	39
	Rubelite		0	EXP	39
	Graphite		0	GP	39
	Fossil		0	EXP	39
TOWNHOUSE	Dorset		0	EXP	40
	Hampshire		0	EXP	40
	Surrey		•	EXP	40
	Bedford Blend This blend comprises 60% Kent / 20% Hampshire / 20% Dorset		0	EXP	40
	Birmingham Blend This blend comprises 70% Dorset / 20% Hampshire / 10% Surrey		0	EXP	40
	Kent		•	EXP	40
	Maidstone Blend This blend comprises 70% Dorset / 20% Kent / 10% Surrey		0	EXP	40
	Manchester Blend This blend comprises 80% Dorset / 20% Hampshire		0	EXP	40
	Sheffield Blend This blend comprises 80% Surrey / 20% Hampshire		•	EXP	40
REVIVE	Red Texture		•	EXP	41

RANGE	PRODUCT NAME	COLOUR	BASIX RATING	EXPOSURE GRADE	PAGE
VIBRANT (Linear, Standard & Splits)	Fizz		0	EXP	44
	Tango		•	EXP	44
	Paris		•	EXP	44
	Cosmic		0	EXP	44
	Watermelon			EXP	44
	Wasabi		0	EXP	44
	Rhapsody		•	EXP	44
ACADEMY	Quantum		•	EXP	45
(Linear, Standard & Splits)	Alumni			EXP	45
	Oscar		•	EXP	45
	Nobel			EXP	45
	Juilliard			EXP	45
URBAN METALS	Copper Lustre		•	EXP	46
(Linear, Standard & Splits)	Bronze Sheen			EXP	46
	Silver Spark			EXP	46
	Zinc Shimmer			EXP	46
SEASCAPE (Linear, Standard & Splits)	Sea Salt		0	EXP	47
	Pumice		0	EXP	47
	Lagoon		0	EXP	47
	Dusk		0	EXP	47

PREMIUM FEATURE



BRICK TIPS & FACTS

Natural Variation

PGH™ bricks are made from natural clays, fired at extreme temperatures creating products of enduring colour and character. The natural variation in both clay and firing process means textures, composition, size and colour including the appearance of flashing, will vary from batch to batch. Often the the character created by this variability is the very reason bricks are desirable.

Blending and Cleaning

BLENDING

It is essential that all bricks be carefully blended from at least three or four different packs/pallets at the time of laying to provide a consistent colour and texture. Your bricklayer is responsible for ensuring an even colour distribution.

BRICK CLEANING

Brick cleaning is a specialist trade and should only be undertaken by an accredited brick cleaner. The chemicals and high water pressures used can easily damage the product, if not done correctly. Different brick textures and colours often have different cleaning considerations. Dry brushing the bricks periodically to remove residual mortar is an effective way to reduce the amount of effort required to clean bricks. Bricks should be cleaned within 2 to 14 days of laying.

BRICK CLEANING GUIDES ARE AVAILABLE:

pghbricks.com.au thinkbrick.com.au

Alternatively, please contact PGH™ on 13 15 79 or Think Brick Technical Hotline on 1300 667 617.

Brick Durability

SALT ATTACK RESISTANCE

Bricks are commonly classified into two categories for Salt Attack Resistance:

- 1. Exposure Grade (EXP) the product is suitable for a severe marine or saline environment. Exposure Grade bricks are less susceptible to salt attack. A severe marine environment is defined as: up to 1km from a surf coast or up to 100m from a non-surf coast.
- 2. General Purpose (GP) the product is suitable for general environmental conditions. These bricks should not be directly exposed to saline environments. For more information visit www.thinkbrick.com.au

SOLAR ABSORPTANCE RATING (BASIX RATING)

When designing energy efficient buildings, the architects and consulting engineers need to be able to calculate the heat loss or gain of materials used to construct the buildings. This is why building materials are categorised into 3 categories: Light (L), Medium (M) and Dark (D). Light coloured being a low solar absorptance and Dark coloured being a higher solar absorptance.

Disclaimer: Clay bricks are made from naturally occurring minerals. Variations in colour, texture, and size are natural characteristics of clay products and products and production variations can occur from batch to batch. Colours shown are indicative only and should not be used for final selection. Products ordered should be chosen from actual samples current at the time of order and are subject to availability. Whilst every effort is made to provide samples, brochures and displays consistent with products delivered to site, they should be viewed as a guide only. Customers should ensure that all delivered products are acceptable, and any concerns about products are notified to PGH BricksTM and Pavers prior to laying. PGHTM bricks (excluding our Glazed collection, Vibrant, Academy, Urban and Seascape) consist of one stretcher face and one header fit for purpose. All warranty claims against product must be made prior to the product being laid. Efflorescence may sometimes appear on bricks. It's a white, salty powder usually from salts in cement and mortar. Fortunately, the powder is completely harmless and will usually weather away with time. You can brush it off, although it may return if the salt source is still active. WARNING: Bricks contain crystalline silica. Cutting or grinding these products creates dust, which may be hazardous and should not be inhaled. Please ensure that when cutting or grinding, an approved mask (respirator) is worn.

Cultured Stone Disclaimer: Shade variations can occur from batch to batch. Colours shown are indicative only and should not be used for final selection. © Copyright Boral Masonry Limited – all rights reserved 2016. Boral, the Boral logo, boral com.au, Build something great, are trademarks or registered trademarks of Boral Limited or Boral Masonry Limited in Australia, other countries or both. Cultured Stone® is a trademark or registered trademark of Boral Stone Products LLC.

Warranty: The brick colours shown in this brochure are an indication only and may be different from the actual product. It is a good idea to confirm the availability and view the latest batch colours at one of our Selection Centres before making your decision, and always check the delivered packs as soon as possible. All warranty claims must be made prior to the product being laid. Transport & Delivery: To ensure the safe and timely arrival of your bricks, there are a number of considerations that must be made. Bricks may have been transported several times prior to them arriving on site. During this handling, chipping may occur. This will not affect the performance of the brick. If there is an issue please contact PGH Bricks & PaversTM to organise a site meeting prior to laying. For specific details, please contact our Customer Service Centre on 13 15 79. Terms of Sale: PGH Bricks & Pavers™ is unable to accept liability for costs incurred as a result of failure or delay in delivery of the product. For a complete copy of our Terms of Sale, please contact a PGH™ Selection Centre for terms and conditions.



Subscribe at pghbricks.com.au

@pghbricks

P PGH Bricks & Pavers

CONTACTS

pghbricks.com.au // 13 15 79

PGH™ SELECTION CENTRES

Selecting PGH™ bricks has never been easier. At our large network of Selection Centres we offer many services such as colour scheming, product selection and technical advice. Make an appointment today.

- PGH™ BRICKS SCHOFIELDS SELECTION CENTRE 75 Townson Road, Schofields, NSW 2762 02 9852 6807
- PGH™ BRICKS FORSTER SELECTION CENTRE 68 Kularoo Drive, Forster, NSW 2428 02 6555 5908
- PGH™ BRICKS FYSHWICK SELECTION CENTRE 26 Lithgow Street, Fyshwick, ACT 2609 02 6202 2400
- PGH™ BRICKS LISAROW SELECTION CENTRE 910-912 Pacific Highway, Lisarow, NSW 2250 02 4328 0900

- PGH™ BRICKS PORT MACQUARIE SELECTION CENTRE Corner Jambali & Belah Roads, Port Macquarie, NSW 2444
- PGH™ BRICKS BERESFIELD SELECTION CENTRE Corner of Canavan & Parish Drive, Beresfield, NSW 2322
- \bigcirc PGHTM BRICKS ALBION PARK RAIL SELECTION CENTRE 49 Durgadin Drive, Albion Park Rail, NSW 2527 02 4233 3200

If you're unable to visit one of our selection centres, visit our website to find a distributor near you, pghbricks.com.au or call us for details on 13 15 79.

PGH™ Bricks 54 NSW PGH™ Bricks 55 NSW



